Tooley Water District Board Meeting Agenda

Version 1.2 (updated 5/17/23)

Meeting Date: Wednesday, May 17, 2023 7:00pm

Location: Online via Microsoft Teams. https://teams.microsoft.com/l/meetup-

join/19%3ameeting_NzI0OWVkNjUtOWZmNi00MjQwLTg0OTEtNTRIZjVkMTlyZjI2%40thread.v2/0?context=%7b%22Tid%22%3a%2263870596-78a8-4ee2-93b9-

de492e15c25f%22%2c%22Oid%22%3a%227710e67a-7223-411a-975f-b495630b89e5%22%7d

Type of meeting

Board Meeting

Chairperson

Carol Mauser

Minute keeper

Debby Jones

Topics

tem 1 - Approval of Agenda	2
tem 2 – Approval of Minutes	
tem 3 - Financial Reports – Mr. Amery	
Recent Savings Transactions	
Recent Checking Transactions	
Profit and Loss Budget vs. Actual	
Checks that have not cleared	
Income and Expense by Month – Chart	
Maintenance and Repairs – Details	
Balance Sheet History over the years	
tem 4 – Discussion – Water Report	
tem 5 - Discussion/Action - General System Updates - Mr. Russ and Mr. Amery	16
tem 6 – Discussion – Emergency Preparedness	
tem 7 – Discussion – Delinquent Accounts	
tem 8 – Discussion – Nitrate Resolution Plan	
tem 9 – Discussion – Tooley Policies	
tem 10 – Discussion/Action – Outdoor Kiosks	
tem 11 - Discussion - LIHWA	
tem 12 - Action - End of year Capital Improvement Projects	
tem 13 – New Business	
tem 14 – Discussion – Next Meeting	23

Item 1 - Approval of Agenda

Item 2 – Approval of Minutes

Tooley Water District

April 19, 2023, Board Meeting

Meeting held virtually

Present: John Amery, Debby Jones, Amanda Valentine, Carol Mauser, and Larry Russ

Carol opened the meeting at 7:01 pm

Carol asked for approval of the April agenda. Larry made the motion to approve the April agenda as presented. John seconded. All approved. Motion passed.

Carol asked for approval of the March minutes. John made a motion to approve the March minutes. Larry seconded. All approved. Motion passed.

Financial Report

Checking: \$ 10,967.05 Money Market: \$ 50,101.35

John updated board members on the financials.

- John shared that there was an increase in the interest from Washington Federal on our Money Market Account
- S.D.I.S issued a longevity credit
- Charge to close out the lien on the Dunigan property
- John shared some changes to the looks of some of the financial reports to help them become
 more time relevant.

Water Report

March Water Loss: 37.72%

• Larry updated the board on a discussion he had with Melvin from Hiland regarding the valve that had been worked on last year regarding water loss. Melvin stated that if you have a leak, the numbers would not fluctuate. He was more concerned with meter misreading. Larry and Melvin will follow-up. John still believes there may be a leak in looking at the overall trends. Larry shared that the valve that was worked on was a minor leak that only required tightening. The booster pump leak is not believed to explain the loss amount.

System Updates

- Leaking booster pump The district is waiting on a potential cost on repair of the leak on the booster pump. Larry will follow-up again with Hiland.
- Chlorine residual tests Board discuss the current procedure of chlorine testing. Dave
 Nelson has been performing these tests. Mr. Nelson has been paid for this service, but there
 is still concerns regarding payment as the individual is not an employee of the district nor are
 they insured for the service. John also shared that Nelson's are moving in mid-May. Larry

- asked for an update on the potential automated chlorination system. Larry volunteered to take on the work of testing the chlorinator during the interim.
- John received an estimate cost for an automated chlorination system that would work with the Sensaphone system. The estimate is \$8.733. This amount would put us over budget for Capital Projects. Another item of note was the Kiosks that had been authorized. John did feel that we could utilize our contingency fund to transfer to Capital Projects. Debby asked regarding exactly what would be the benefit of the system. John shared that by OHA statue the district is required to check chlorination status twice a week. The automated system would cover this requirement. There is an additional \$1,500 annual software/reporting cost. The system monitors the amount of chlorine but does not adjust the level. It provides an alarm notifying that chlorine is too high or too low. Board discussed cost of the system and felt it was important to use a system that Hiland was familiar with. The analyzer would been to be compatible with our current sensaphone system. Board discussed the timing of the purchase and installation. It was agreed, if possible, to have the system paid for in this budget year. Board discussed which budget item was the best fit.
- Emergency Preparedness
 - No updates

Delinquent Accounts

- The Dunigan property has been sold and the past due payment has been paid in full.
- The Saylor account is the only delinquent account at this time. A payment was made and according to an email that John received, Hiland is working with Saylors. The water usage report indicates no water usage. Board was concerned with Hiland following the bylaws and procedures for the late accounts. There is still a question as to whether Hiland billed the district or Saylors for the time and effort to turn their water back on several months ago.

Nitrate Resolution Plan:

- John and Carol shared a detailed table of several potential funding options that the district may eligible. The information is from the Sacramento State Office of Water Programs and funded by the EPA. Funding options discussed include the following:
 - Oregon Safe Drinking Water State Revolving Fund letter submitted in March 2023
 - Community Development Block Grant have not submitted yet
 - Congressionally Directed Spending with Oregon Legislature Request
 - Christmas Tree Funding
 - Low Income Household Water Assistance Program
 - Emergency Community
 - Us Department of Agriculture Rural Development
- Larry asked if there were any current Nitrate reports. John shared that he had not received any yet from Hiland.

Tooley Policies

No updates

Outdoor Kiosks

Board decided to hold on this project at this time.

New Business

Larry mentioned that weed eating would need to take place at the wells and reservoir.
 Debby offered to continue doing the reservoir and John would do the well close to his house. Still need to find a solution for the lower well.

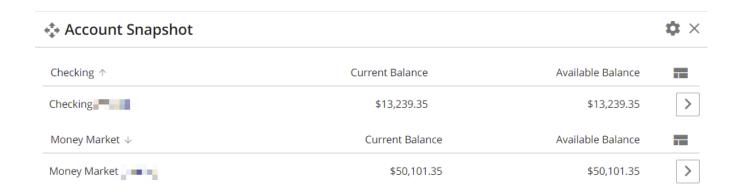
Next Meeting: Wednesday, May 17, 2023

Meeting adjourned at 8:49 pm

Item 3 - Financial Reports - Mr. Amery

Copy of current account totals from Washington Federal Website

Screenshot from Washington Federal website on 5/14/23



Recent Savings Transactions

There were no Savings Transactions since the last board meeting.									

Recent Checking Transactions

Tooley Water District

5/14/2023 11:07 AM

Register: Checking at Washington Federal From 04/16/2023 through 05/14/2023 Sorted by: Date, Type, Number/Ref

Date	Number	Payee	Account	Memo	Payment	C	Deposit	Balance
04/16/2023		Wasco County Clerk	Materials and Services:	COUNTY OF	79.00	X		8,426.05
04/20/2023			Interest Income	Interest		X	1.77	8,427.82
04/30/2023	5123	Amanda Valentine	Personal Services:Boar	April Board M	50.00			8,377.82
04/30/2023	5124	Carol Mauser	Personal Services:Boar	April Board M	50.00			8,327.82
04/30/2023	5125	Debby Jones	Personal Services:Boar	April Board M	50.00			8,277.82
04/30/2023	5126	John Amery	Personal Services:Boar	April Board M	50.00			8,227.82
04/30/2023	5127	Larry Russ	Personal Services:Boar	April Board M	50.00			8,177.82
04/30/2023	5128	Lorraine Nelson	Materials and Services:	Chlorine Level	175.00			8,002.82
04/30/2023	5129	Hiland Water Corp	Accounts Payable	Services Perfor	3,215.66			4,787.16
05/12/2023		Hiland Water Corp	Water Revenue:Water	Deposit		X	4,711.53	9,498.69

Profit and Loss Budget vs. Actual

11:14 AM 05/14/23 Accrual Basis

Tooley Water District Profit & Loss Budget Performance April 2023

	Apr 23	Budget	% of Budget	Jul '22 - Apr 23	YTD Budget	% of Budget	Annual Budget
Ordinary Income/Expense							
Income System Development Chg, Income	0.00			5,000.00			
Water Revenue Water Sales	3,441.30	3,220.83	106.8%	36,873.08	38,467.14	95.9%	44,763.25
Total Water Revenue	3,441.30	3,220.83	106.8%	36,873.08	38,467.14	95.9%	44,763.25
Total Income	3,441.30	3,220.83	106.8%	41,873.08	38,467.14	108.9%	44,763.25
Expense Capital Improvements System Development ChgExpense Capital Improvements - Other	0.00 0.00	0.00	0.0%	5,191.93 0.00	0.00	0.0%	12,000.00
Total Capital Improvements	0.00	0.00	0.0%	5,191.93	0.00	100.0%	12,000.00
Materials and Services Computer and Internet Expenses Copies Dues and Fees	228.00 0.00	228.00 16.66	100.0% 0.0%	228.00 0.00	344.05 166.60	66.3% 0.0%	762.92 200.00
Laboratory Fees Dues and Fees - Other	0.00	70.00	0.0%	0.00 375.45	700.00 349.61	0.0% 107.4%	840.00 360.00
Total Dues and Fees	0.00	70.00	0.0%	375.45	1,049.61	35.8%	1,200.00
legal Services Liability Insurance	79.00	0.00	100.0%	163.00	0.00	100.0%	5,000.00
Boiler&Machinery Equipment Breakdown Coverage	0.00 0.00	0.00	0.0%	0.00 150.00	160.50	0.0%	160.50
Excess General Liability	0.00 0.00	0.00 0.00	0.0% 0.0%	192.00 1,063.00	205.44 1,240.13	93.5% 85.7%	205.44 1,240.13
Insurance Refund N/O Auto Liability	0.00 0.00	0.00	0.0%	-162.00 175.00	0.00 187.25	100.0% 93.5%	0.00 187.25
Property	0.00	0.00	0.0%	450.00	434.42	103.6%	434.42
Liability Insurance - Other	0.00	0.00	0.0%	0.00	0.00	0.0%	19.26
Total Liability Insurance	0.00	0.00	0.0%	1,868.00	2,227.74	83.9%	2,247.00
Maintenance and Repairs	886.32	557.73	158.9%	2,826.94	5,577.30	50.7%	6,692.80
Network Monitoring Maintenance Office Supplies	329.34 0.00	340.00 8.33	96.9% 0.0%	329.34 0.00	340.00 83.30	96.9% 0.0%	340.00 100.00
Operating Expenses							
Customer CC pass through Disconnect Fee	0.00 0.00	19.89 0.00	0.0% 0.0%	91.00 60.00	198.90 0.00	45.8% 100.0%	238.70 60.00
Hiland Base Maintenance Fee	2,175.00	2,175.00	100.0%	21,750.00	21,750.00	100.0%	26,100.00
Total Operating Expenses	2,175.00	2,194.89	99.1%	21,901.00	21,948.90	99.8%	26,398.70
Postage and Delivery	0.00	8.33	0.0%	24.98	83.30	30.0%	100.00
Total Materials and Services	3,697.66	3,423.94	108.0%	27,716.71	31,820.80	87.1%	43,041.42
Personal Services Boardmember Incentives Boardmember training/meetings	250.00 0.00	250.00 0.00	100.0% 0.0%	2,300.00 0.00	2,500.00 0.00	92.0% 0.0%	3,000.00 250.00
Crime Bond	0.00	200 00	0.004	154.00	175.00	88.0%	175.00
Meeting Expense Workmans Compensation Insurance	0.00	200.00	0.0%	0.00 634.67	200.00 668.37	0.0% 95.0%	200.00 668.37
Total Personal Services	250.00	450.00	55.6%	3,088.67	3,543.37	87.2%	4,293.37
Total Expense	3,947.66	3,873.94	101.9%	35,997.31	35,364.17	101.8%	59,334.79
Net Ordinary Income	-506.36	-653.11	77.5%	5,875.77	3,102.97	189.4%	-14,571.54
Other Income/Expense Other Income Grant Income	0.00	0.00	0.0%	11,683.00	0.00	100.0%	0.00
Interest Income	1.77	2.50	70.8%	244.36	25.00	977.4%	30.00
Total Other Income	1.77	2.50	70.8%	11,927.36	25.00	47,709.4%	30.00
Net Other Income	1.77	2.50	70.8%	11,927.36	25.00	47,709.4%	30.00
et Income	-504.59	-650.61	77.6%	17,803.13	3,127.97	569.2%	-14,541.54

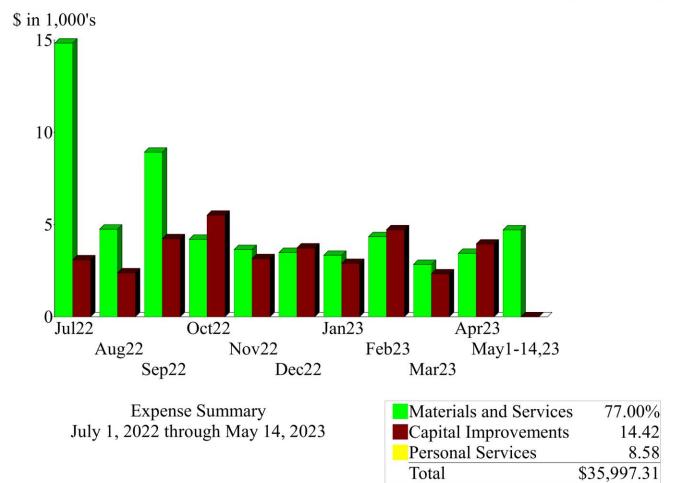
Checks that have not cleared

10:54 AM 05/14/23 Accrual Basis				Ch	Tooley Water Distri ecks that have not (All Transactions		d		
	Туре	Date	Num	Name	Memo	Account	Clr	Split	Amount
	Ch Ch Ch Ch Ch	03/31/2(03/31/2(04/30/2(04/30/2(04/30/2(04/30/2(04/30/2(04/30/2(04/30/2(5120 5121 5123 5124 5125 5126 5127 5128 5129	John Amery Larry Russ Amanda Valentine Carol Mauser Debby Jones John Amery Larry Russ Lorraine Nelson Hiland Water Corp	March Board Meeting attendance March Board Meeting attendance April Board Meeting attendance Chlorine Levels testing for March and April Services Performed in April	Checki Checki Checki Checki Checki Checki Checki Checki		Boardmember Incentives Boardmember Incentives Boardmember Incentives Boardmember Incentives Boardmember Incentives Boardmember Incentives Boardmember Incentives Maintenance and Repairs Accounts Payable	-50.00 -50.00 -50.00 -50.00 -50.00 -50.00 -175.00 -3,215.66

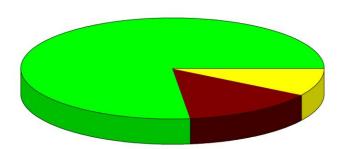
Income and Expense by Month - Chart

Income and Expense by Month July 1, 2022 through May 14, 2023





Total



Maintenance and Repairs – Details

10:42 AM 05/14/23 **Accrual Basis**

Tooley Water District Maintenance and Repairs details July 2022 through June 2023

Date	Num	Name	Memo	Amount	Balance
Materials and	Services				
Maintenanc	e and Rep	pairs			
07/14/2022	6137	220712 Repairs	CHECK UPPER WELL. IS PUMP RUNNING IN	150.86	150.86
07/22/2022	3919	Purchase Nitrate Tester	1 × Nitrate Reagents (300 tests)	193.00	343.86
08/26/2022		Hanna Instruments	Refund for item not delivered	-12.00	331.86
09/09/2022		Hanna Instruments	Refund for unused tablets	-181.00	150.86
09/30/2022	6310	City of The Dalles	8/24/22 - Water Utility - Samples 051	30.00	180.86
12/31/2022	3635	Hiland Water Corp	Furrow Pump - LMI Pump Repair (backup)	308.00	488.86
12/31/2022	3635	Hiland Water Corp	Furrow Pump - LMI Pump Repair (backup)	528.00	1,016.86
12/31/2022	3635	Hiland Water Corp	Ace Hardware - padlock for shut off	16.78	1,033.64
12/31/2022	3635	Hiland Water Corp	OHA Cross Connection Annual Fee	30.00	1,063.64
12/31/2022	3635	Hiland Water Corp	10% markup of items purchased Dec. 2022	88.28	1,151.92
01/31/2023	3669	Hiland Water Corp	Alexin Analytical - Nitrate tests	210.00	1,361.92
01/31/2023	3669	Hiland Water Corp	Alexin Analytical - Nitrates	210.00	1,571.92
01/31/2023	3669	Hiland Water Corp	10% markup of nitrate tests	42.00	1,613.92
02/28/2023	3707	20230201 Repairs	Robert Trotter - Installed pressure switch for air	177.00	1,790.92
02/28/2023	3707	Hiland Water Corp	Alexin - nitrate tests	60.00	1,850.92
02/28/2023	3707	Hiland Water Corp	10% markup of items purchased	23.70	1,874.62
03/31/2023	3754	Hiland Water Corp	Alexin Analytical - nitrates	60.00	1,934.62
03/31/2023	3754	Hiland Water Corp	10% markup of alexin analytical nitrate report	6.00	1,940.62
04/30/2023	5128	Lorraine Nelson	Chlorine Levels testing for March and April	175.00	2,115.62
04/30/2023	3803	20230419 repeairs	Robert Trotter - Repaired chlorine injector.	170.00	2,285.62
04/30/2023	3803	20230419 repeairs	Matt Jackson - Repaired chlorine injector.	399.00	2,684.62
04/30/2023	3803	20230419 repeairs	Consolidated Supply - 1" x 1/2" SS Threaded Bu	7.21	2,691.83
04/30/2023	3803	20230419 repeairs	Sawyer's Hardware LLC - parts	17.17	2,709.00
04/30/2023	3803	Hiland Water Corp	Alexin Analytical - Nitrates	105.00	2,814.00
04/30/2023	3803	Hiland Water Corp	10% Markup of materials	12.94	2,826.94
Total Mainte	nance and	l Repairs		2,826.94	2,826.94
otal Materials	and Service	ces		2,826.94	2,826.94
ΓAL				2,826.94	2,826.94

Balance Sheet History over the years

Tooley Water District Balance Sheet Prev Year Comparison As of May 14, 2015

	May 14, 15	May 14, 14	\$ Change	% Change
ASSETS				
Current Assets				
Checking/Savings				
Checking at Washington Federal	13,092.02	0.00	13,092.02	100.0%
Savings at Washington Federal	15,012.24	0.00	15,012.24	100.0%
Total Checking/Savings	28,104.26	0.00	28,104.26	100.0%
Total Current Assets	28,104.26	0.00	28,104.26	100.0%
Fixed Assets				
Tooley Fixed Assets	249,300.00	0.00	249,300.00	100.0%
Total Fixed Assets	249,300.00	0.00	249,300.00	100.0%
TOTAL ASSETS	277,404.26	0.00	277,404.26	100.0%
LIABILITIES & EQUITY Equity				
Opening Balance Equity	268,845.93	0.00	268,845.93	100.0%
Retained Earnings	636.89	0.00	636.89	100.0%
Net Income	7,921.44	0.00	7,921.44	100.0%
Total Equity	277,404.26	0.00	277,404.26	100.0%
TOTAL LIABILITIES & EQUITY	277,404.26	0.00	277,404.26	100.0%

Tooley Water District Balance Sheet Prev Year Comparison

As of May 14, 2017

	May 14, 17	May 14, 16	\$ Change	% Change
ASSETS Current Assets Checking/Savings				
Checking at Washington Federal Savings at Washington Federal	13,975.24 26,115.91	11,420.43 23,507.14	2,554.81 2,608.77	22.49 11.19
Total Checking/Savings	40,091.15	34,927.57	5,163.58	14.89
Total Current Assets	40,091.15	34,927.57	5,163.58	14.89
Fixed Assets Tooley Fixed Assets	249,300.00	249,300.00	0.00	0.0
Total Fixed Assets	249,300.00	249,300.00	0.00	0.09
TOTAL ASSETS	289,391.15	284,227.57	5,163.58	1.89
LIABILITIES & EQUITY Liabilities Current Liabilities Accounts Payable Accounts Payable	1,722.00	0.00	1,722.00	100.09
Total Accounts Payable	1,722.00	0.00	1,722.00	100.0
Total Current Liabilities	1,722.00	0.00	1,722.00	100.09
Total Liabilities	1,722.00	0.00	1,722.00	100.0
Equity Opening Balance Equity Retained Earnings	268,855.44 12,921.01 5,892.70	268,855.44 7,353.38 8,018.75	0.00 5,567.63 -2,126.05	0.0° 75.7° -26.5°
Net Income				
	287,669.15	284,227.57	3,441.58	1.29

Tooley Water District Balance Sheet Prev Year Comparison As of May 14, 2019

	May 14, 19	May 14, 18	\$ Change	% Change
ASSETS				
Current Assets				
Checking/Savings				
Checking at Washington Federal	5,357.33	9,692.52	-4,335.19	-44.7°
Savings at Washington Federal	42,831.05	32,105.19	10,725.86	33.4
Total Checking/Savings	48,188.38	41,797.71	6,390.67	15.39
Total Current Assets	48,188.38	41,797.71	6,390.67	15.3°
Fixed Assets				
Tooley Fixed Assets	249,300.00	249,300.00	0.00	0.0
Total Fixed Assets	249,300.00	249,300.00	0.00	0.0
TOTAL ASSETS	297,488.38	291,097.71	6,390.67	2.2
LIABILITIES & EQUITY				
Equity				
Opening Balance Equity	268,855.44	268,855.44	0.00	0.0
Retained Earnings	20,781.01	13,768.94	7,012.07	50.9
Net Income	7,851.93	8,473.33	-621.40	-7.3
Total Equity	297,488.38	291,097.71	6,390.67	2.29
TOTAL LIABILITIES & EQUITY	297,488.38	291,097.71	6,390.67	2.2

Tooley Water District Balance Sheet Prev Year Comparison

As of May 14, 2021

	May 14, 21	May 14, 20	\$ Change	% Change
ASSETS				
Current Assets				
Checking/Savings				
Checking at Washington Federal	4,783.69	6,046.21	-1,262.52	-20.9%
Savings at Washington Federal	52,184.69	27,153.45	25,031.24	92.2%
Total Checking/Savings	56,968.38	33,199.66	23,768.72	71.6%
Total Current Assets	56,968.38	33,199.66	23,768.72	71.6%
Fixed Assets				
Tooley Fixed Assets	180,300.00	180,300.00	0.00	0.0%
Total Fixed Assets	180,300.00	180,300.00	0.00	0.0%
TOTAL ASSETS	237,268.38	213,499.66	23,768.72	11.1%
LIABILITIES & EQUITY				
Equity				
Opening Balance Equity	199,855.44	199,855.44	0.00	0.0%
Retained Earnings	26,128.20	26,098.38	29.82	0.1%
Net Income	11,284.74	-12,454.16	23,738.90	190.6%
Total Equity	237,268.38	213,499.66	23,768.72	11.1%
TOTAL LIABILITIES & EQUITY	237,268.38	213,499.66	23,768.72	11.1%

Tooley Water District Balance Sheet Prev Year Comparison

As of May 14, 2023

	May 14, 23	May 14, 22	\$ Change	% Change
ASSETS				
Current Assets				
Checking/Savings Checking at Washington Federal	9,498.69	26,958.29	-17,459.60	-64.89
Savings at Washington Federal	50,101.35	26,206.98	23,894.37	91.29
Total Checking/Savings	59,600.04	53,165.27	6,434.77	12.19
Total Current Assets	59,600.04	53,165.27	6,434.77	12.19
Fixed Assets	400 000 00	100 000 00	0.00	0.00
Tooley Fixed Assets	180,300.00	180,300.00	0.00	0.09
Total Fixed Assets	180,300.00	180,300.00	0.00	0.09
TOTAL ASSETS	239,900.04	233,465.27	6,434.77	2.89
LIABILITIES & EQUITY Liabilities Current Liabilities				
Accounts Payable Accounts Payable	0.00	7,817.00	-7,817.00	-100.09
Total Accounts Payable	0.00	7,817.00	-7,817.00	-100.09
Total Current Liabilities	0.00	7,817.00	-7,817.00	-100.09
Total Liabilities	0.00	7,817.00	-7,817.00	-100.0%
Equity				
Opening Balance Equity	199,855.44	199,855.44	0.00	0.0%
Retained Earnings	17,529.94	22,037.47	-4,507.53	-20.5%
Net Income	22,514.66	3,755.36	18,759.30	499.59
Total Equity	239,900.04	225,648.27	14,251.77	6.39
TOTAL LIABILITIES & EQUITY	239,900.04	233,465.27	6,434.77	2.89

Item 4 - Discussion - Water Report

January 2023

Gallons pumped: 224,840 Gallons sold: 126,626 Gallons lost: 98,214 Water Loss: 43.68% February 2023

Gallons pumped: 186,526 Gallons sold: 116,234 Gallons lost: 70,292 Water Loss: 37.68% March 2023

Gallons pumped: 223,684 Gallons sold: 139,300 Gallons lost: 84,384 Water

Loss: 37.72%

April 2023

Gallons pumped: 250,610 Gallons sold: 170,900 Gallons lost: 79,710 Water Loss: 31.81%

Item 5 – Discussion/Action – General System Updates – Mr. Russ and Mr. Amery

- Leaking booster pump
- Tooley Water District is required to take chlorine residual tests twice a week.
- Hiland Water Corporation has been purchased by Northwest Natural.

Item 6 – Discussion – Emergency Preparedness

Item 7 – Discussion – Delinquent Accounts

Item 8 – Discussion – Nitrate Resolution Plan

Identified Potential Funding Options – Summary Developed by Sacramento State Office of Water Programs and funded by the EPA.

Tooley Water District Funding: US EPA Community Solution Team (CST) Summary—March 2023							
Funding Type	Program Contact	Active CST Participants	Description	Status	Amount (Match)	Timeline	
	Michael Held, Business Oregon	Chapman, cc	This program helps fund planning, design, and construction of drinking water facility improvements. This funding should cover the remaining project costs not covered by CDBG (i.e., engineering, final construction invoices).	Letter of Intent submitted by the 3-15-23 priority deadline	\$729,000 1,2,3 (50% match)	LOI Submitted March 2023 ->LOI Award July 2023 -> fall 2024 funding available	
Community Development Block Grant (CDBG)	Michael Held, Business Oregon	Carrie Pipinich, Maureen Kerner, Erica Pohler-	Grants and technical assistance are available through the Community Development Block Grants (CDBG) Program to develop livable urban communities for persons of low and moderate incomes by expanding economic opportunities and providing housing and suitable living environments. This funding should cover the bulk of the construction costs. MCEDD would be the grant	1. Carrie is working on submitting the paperwork for an income study (req. of CDBG) 2. Maureen is working on getting RCAC (another EFC) to conduct the income study	by MCEDD	Construction application fall 2023 -> Award determination January 2024 -> bid spring/summer 2024 -> construction late 2024 into 2025	
Congressionally Directed Spending with Oregon Legislature Request	Oregon Senators (e.g., Ron Wyden)	John Amery	Congressionally directed spending provides federal lawmakers the ability to demonstrate priorities at home and their fight for constituents interests. Since the earmark moratorium, they have had to petition, lobby, and pressure federal agencies to consider local concerns. This funding should cover Tooley Water District's debt service from the 50% low interest loan match required by the SDWSRF, if approved.	John is following up with his contacts to request funding	\$364,500 (0% match)	Apply spring 2023 -> know if awarded spring 2024 -> funding available for CDS in 2025	
Christmas Tree Funding (Oregon State Legislative Appropriation)	Various State Legislature Representatives	John Amery	This funding source would require action taken by the legislature to authorize the expenditure of a designated amount of public funds for a specific purpose. This funding should cover all of Tooley Water District's funding needs, if approved and written into law.	John is following up with his contacts to request funding		Tooley Water District contacts legislators spring 2023 -> know if included in Christmas Tree Bill by June 2023 -> Winter 2023/2024 funding available	

Low Income		Carol Mauser		Erica put Kasey	Variable - paid	Spring 2023 to
Household		0. Emino	The Low-income Household water			onboard the utility
Water		D 11	Assistance (LIHWA) Program is			as a vendor (so they
Assistance		CI	designed to provide low- income		reduce on for	can accept payment
(LIHWA)			households with assistance for their	la 111 .1	rate payers with	on behalf of
Program			drinking water and wastewater	utility	nousenoia	residents ->
			services costs. Households who are	anhaardina	income below	community
			at or below 60% state median	process.	60% SMI	outreach to
			income (SMI) are income eligible		(requires rate	encourage lower
			for the program.		payers to apply)	income residents to
			LIT WA assistance payments will be	and provide	(0% match)	submit income
			paid directly to these utilities on	income		verification to
			behalf of eligible households to reconnect services, avert	verification		qualify summer
	Vacari Dualdas		discommention of complete and mary	document to		2023 -> rate relief
	Kasey Buckles, MidColumbia		neet due amounts and current	MCCAC to		for current
	Community		charges.	qualify for a		customers and
	Action		charges.	rate reduction.		restored water
	Council		This should help Tooley WD			service for lapsed
	(MCCAC)		residents afford current and			accounts fall 2023
	(MCCHC)		future rates and maintain the			
			utility's long-term ability to			
			finance the required			
			infrastructure project to address			
	CI I		the nitrate issue.	NI . C 1	Φ2.64. 5 00	C + HGD + DD
Emergency		Maureen				Contact USDA RD
Community			1 1 /	Brought to the CST group's	(0% - grant may	Apply in
Water			from, an emergency that threatens	attention		conjunction with
Assistance	RD	•	and availability of said, remadic	3/22/23		CDBG (similar
	KD		drinking water.	31 221 23		application
Grants	-		This program may cover the 50%			requirements, year-
			low interest loan match required			round open apply) -
			by the SDWSRF, if the state			> funding
			legislature does not approve fund			agreement
			appropriation for this purpose			turnaround usually
			through CDS. It's not clear if			a couple months
			Tooley is eligible to apply directly,			
			or if they'd need MCEDD to take			
through US			on the grant administration costs			
Department of			for this funding source.			
Agriculture						
<u>Rural</u>						
Development						
(USDA RD)						

This amount assumes a \$820,000 Community Development Block Grant and the total cost of drilling a new well equals the amount estimated in the feasibility study by GSI, Inc. (Well Location B: \$1,146,100) plus some extra to complete the engineering report and meet state and federal requirements (est. \$1.549 million total).

SDWSRF Request Amount Discrepancy:

- (i) \$1.549 million was used in Section 1F: Project Budget of the Letter of Intent submitted to SDWSRF on March 15th, 2023.
- (ii) Section 1G: Financing Sources of LOI submitted to SDWSRF on March 15th, 2023 requests a larger sum from the SDWSRF program (\$899,940, half of which the applicant would need to repay over the course of the loan term) to account for a total project cost that is higher than the feasibility report (estimate used in this section: \$1,719,940).
- (iii) The revised Business Oregon OneStop debt service calculation Michael Held sent out on 3/15/23 shows a third scenario where the project costs \$1,257,350, a cost estimate provided by the utility.
- The feasibility study did not cover all the costs needed for the SDWSRF Letter of Intent, and therefore costs in the LOI are estimates. The cost used in the Oregon OneStop debt service calculation

matches the estimated cost provided by the water utility. Actual cost of drilling a new well will be finalized in the Engineering Report. The SDWSRF request amount can be updated after that report is complete.

Tooley Water District Funding: US EPA Community Solution Team (CST) Summary—March, 2023

Other Funding Sources (Not Currently Under Consideration)	Description	Timeline	Reason Funding Source Was Removed from Consideration
Business Oregon Water/Wastewater Financing Program (WW)	the design and construction of public infrastructure needed to ensure compliance with the Safe Drinking Water Act or the Clean Water Act.	application possible - > quick turn around for a funding agreement	Grant amount is up to 50% and capped at \$500,000 (pairing it with SRF funds means the total grant forgiveness is still 50% capped at a total \$500,000—i.e., the utility can't expect 50% loan forgiveness from the SRF program and \$500,000 additional dollars from the WW program). Interest rate for funds drawn from the WW program is higher than the SRF program (1.820% vs 1.000%), which significantly raises the annual debt service no matter how much is borrowed.
Business Oregon Special Public Works Fund (SPWF)	Fund provides low-cost financing to eligible municipalities for planning,	Open application yearround - summer 2023 submission for application possible - > quick turn around for a funding agreement	This grant is 100% loan with no forgiveness or grant option. This program has a significantly higher interest rate (4.130%) which triples the annual debt service when compared to funding the same amount through the SRF program. This program may be quicker, but the added debt burden would incentivize homeowners and renters to sell/move away or drill their own private wells using the Water Well Abandonment, Repair and Replacement Fund (WARRF) or out of pocket—the negative social, financial, environmental, and community effects outweigh timeline benefits.

Item 9 – Discussion – Tooley Policies

SDAO has updated their Administrative Handbook. Tooley may be able to develop some policies from this handbook.

https://www.sdao.com/sdao-administrative-handbook

Another good resource is Chapter 860 of the PUC:

Item 10 - Discussion/Action - Outdoor Kiosks

Project currently on hold in efforts to determine if requirement still exists.

Item 11 - Discussion - LIHWA

Ms. Mauser has been working with Sacramento State Office of Water Programs with regards researching Oregon State's Low Income Household Water Assistance (LIHWA) program.

- https://www.acf.hhs.gov/ocs/programs/lihwap
- https://www.oregon.gov/ohcs/energy-weatherization/Pages/Low-Income-Household-Water-Assistance-Program.aspx?wp9224=p:3#g_531224e2_81ae_463a_bde9_a9ad0cb5cb0f
- https://www.mccac.com/utility-assistance-and-weatherization#block-4411abd95b381c0314f5

Item 12 – Action - End of year Capital Improvement Projects

Discussion/Action regarding authorizing Adding a Chlorination Monitoring solution to our Sensaphone monitoring station.

Quote from Hiland Water:

Quote Writer:	Robert T	Date:	Monday, April 17, 20	
System #:	15	<u>Time Frame:</u>		Before June 30th
Item	Rate	Quantity (Hour)		
iteiii	Nate	Labor		
Project administration	\$ 81.00	1.00	Ś	81
Lead Worker	\$ 78.00	8.00		624
	Total		\$	705
		Equipment		
Service Truck (Hr.)	\$ 23.00	8.00	\$	184
Milage	\$ 0.66	220.00	\$	144
	Total		\$	328
		Materials		
Analyzer	6,050.00	1.00	\$	6,050
2" x 3/4" Saddle	67.20	1.00	\$	67
3/4" MIP Corp	83.11	1.00	\$	83
3/4" x 1/4" Bushing	5.49	1.00	\$	5
3/4" Coupling	6.88	1.00	\$	7
1/4" Tubing	0.43	20.00	\$	9
3/4" Tubing	2.63	10.00	\$	26
1/4" Comp x MIP	1.93	1.00	\$	2
1/4" Comp x Comp Valve	5.50	1.00	\$	6
1/4" Comp Tee	3.30	1.00	\$	3
1/4" Tubing clamps	8.80	1.00	\$	9
3/4" Tubing clamps	11.00	1.00	\$	11
	Sub-Total		\$	6,278
	Mark up	10%	\$	628
	Total		\$	6,906
Subtotal			\$	7,939
Contingency	10%		\$	794
Total Estimate			\$	8,733

Email from Silas:



Silas Olson via gmail.com

to me ▼

☆

May 12, 2023, 3:35 PM (2 days ago)

 \leftarrow

Hi John

Thank you for following up this afternoon. I was able to find a little more information that may be helpful:

- 1. What Robert provided isn't the actual expected cost if you want to just pay T&M. Robert approached it conservatively to try and give you a max budget figure in a NTE scenario, which is what we do if someone wants a firm quote. Based on the pricing we have right now, the analyzer + misc. parts and our 10% markup are \$6,278 total.
- 2. As far as the cost of labor and equipment, it could be done during our routine visits, which would save drive time and mileage charges. It may require more than one visit if we don't dedicate a special trip to it, but that wouldn't be an issue if Larry Russ can keep taking the residual a few weeks longer. I think \$700 would be a reasonable labor/equipment budget if we took this approach.
- 3. Lead time is very short for the analyzer the supplier has them in stock now so this project could be done by the end of June.
- 4. Robert priced an analyzer (Rosemount) that does not include pH adjustment. Unfortunately, that feature would be even more expensive.
- 5. I called another supplier anyway (Kuntze) and will be receiving a quote on Monday for an equivalent product, but it sounds like pricing is comparable.
- 6. The maintenance on the analyzer should be able to be performed once every two weeks during our routine visit (technically it depends on the condition of the water, but two weeks is typically fine for groundwater). Robert assumed an additional 15 minutes of time each visit as part of his annual maintenance cost estimate. I'm comfortable including our maintenance labor in the monthly base fee I already priced for 2023-2024 as long as additional trips aren't required. We can evaluate afterward and if our costs rise materially, that would be reflected in the base fee starting July 1, 2024.
- 7. Robert assumed the probe would need to be replaced on the Rosemount every 5 years. I believe the probes generally cost about \$1,000. As I mentioned there are other smaller direct costs to maintain the analyzer that occur more often, which he factored into his estimate.
- 8. The rep for Kuntze claims that their maintenance costs are lower on average, but I have limited experience with their product so I can't recommend budgeting less if we go with their product.
- 9. Please keep in mind that things don't always go as planned and can cost more. I'd stick to Robert's figure as a not-to-exceed estimate, but I'm optimistic that the actual cost could be \$1,500 less for installation and annual maintenance cost might also be substantially less.

Hope this helps! I'll follow-up next week when I get the Kuntze quote to let you know if it would impact price at all.

Silas

Key Considerations:

Capital Projects Budget:	\$ 12,000.00
Capital funds expended this fiscal year:	\$ 5,191.93
Available Balance in Capital Fund:	\$ 6,808.07
NTE Quote for Chlorine Analyzer:	\$ 8,733.00
Difference from available budget and	
NTE:	\$ 1,924.93

Potential Motions:

- 1. Motion to authorize Mr. Amery to move up to \$1,924.93 if required from Contingency to Capital Outley for purposes of covering the sensaphone automatic chorination testing system.
- 2. Motion to authorize Hiland Water to install an automatic chlorine testing add on to Tooley Water District's Sensaphone monitoring system with a Not To Exceed amount of \$8,733.00

Item 13 - New Business

Place holder for new business

Item 14 - Discussion - Next Meeting

Next board meeting will take place the third Wednesday on June 21, 2023 at around 7:00pm (to take place directly after the budget hearing has completed. Budget Hearing will start at 7:00pm the same day.

For virtual access - contact johnamery@tooleywater.org or 541-340-0032.

Meeting Adjourned